EECS 122, Lecture 22

Today's Topics: TCP Congestion Control Fast Retransmit Round-Trip Estimation & Time-out Silly Window Syndrome

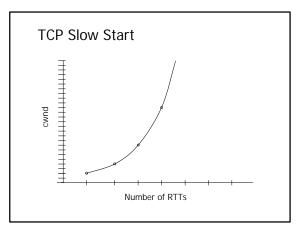
Kevin Fall, kfall@cs.berkeley.edu

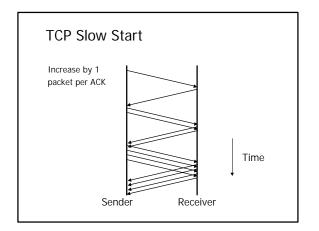
TCP Slow Start

- Slow-start is a TCP behavior used to get to packet equilibrium
- Slow-start increases the congestion window *exponentially*, rather than linearly
- Why called slow-start then?
 - well, it is considerably slower than what used to happen (start based only on the receiver's advertised window)

TCP Slow Start

- For each ACK received, increase the congestion window by 1
- Results in cwnd pattern of: 1, 2, 4, 8, 16, 32, ...
 - takes time proportional to log₂W to reach window of W, [longer if ACKs delayed]



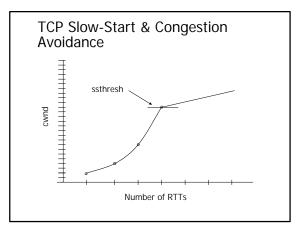


TCP Congestion Behaviors

- Two algorithms:
 - -slow-start: getting to equilibrium
 - <u>congestion avoidance</u>: searching for new available bandwidth in path (and reacting to congestion)
- The two behaviors are mutually exclusive for any single point in time, but each TCP implements both:
 - establish an operating point to switch between the two algorithms (ssthresh)



- Need a way to determine whether the TCP should do slow-start or congestion avoidance
- New variable (ssthresh):
 - if cwnd <= ssthresh, do slow-start
 - if cwnd > ssthresh, do congestion avoidance
- ssthresh is initialized to a large value, after a congestion signal, cwnd is divided in half, and ssthresh is set to cwnd



ssthresh and cwnd maintenance

- Congestion window is normally divided on congestion indications (packet dops), and grows linearly if above ssthresh
- ssthresh is reset to cwnd after it is reduced to keep a marker of the last operating point
- so, when do we ever enter slow-start after a connection has started?

Detecting Loss with TCP

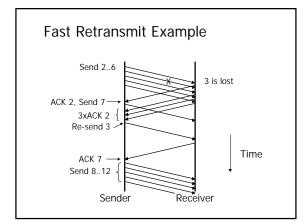
- TCP uses lost packets as indicators of congestion
- · Two methods
- timer expiring
- fast retransmit
- Fast retransmit:
 - because of cumulative ACK, out-of-order data received at receiver may generate duplicate ACKs ("dupacks")

Duplicate ACKs

- We arrange for TCPs receiving out-oforder packets to respond immediately with one ACK per packet:
 - -receiver gets: 5, 6, 7, 8, 10, 11, 12, 13
 - ACKs: 6, 8, 8, 8, 8, 8 [4 dupacks]
- Provides a hint to sender that packet 9 is probably missing at receiver and that 4 packets have arrived after 8 arrived
- [think about re-ordering!]

Fast Retransmit

- Heuristic at sender to trigger retransmissions w/out timeouts
- To avoid retransmitting due to small reordering, look for 3 DUPACKS
- So, on 3rd dupack for packet n, retransmit n+1, and send more if send window allows
- If only one packet lost, fills receiver's "hole", resulting in ACK for top of window



Fast RTX Observations

- Fast retransmit can repair modest packet lost without requiring a retransmission timer to expire
- Because it requires 3 dupacks to fire, doesn't work so well with small windows (because there won't be enough ACKs generated at the receiver)
- With large numbers of dropped packets, similar problem (not enough ACKs)

Congestion Action on Loss

- TCP has different behaviors, depending on the way it detects loss (RFC2001):
 - RTX timer expires:
 - ssthresh = MAX(MIN(win,cwnd)/2,2)cwnd = 1 (initiates slow-start)
 - fast retransmit (fast recovery):
 - ssthresh = MAX(MIN(win,cwnd)/2,2)
 - cwnd = ssthresh + 3
 - each additional dupack increments cwnd by 1
 _fast recovery
 - (cwnd = ssthresh on new ACK)

TCP Congestion Behavior (summary)

- · Slow-start:
 - new connection, after idle time, after RTX timer expires
 - -set cwnd=1, grow window exponentially
 - searches quickly for operating point
- Congestion avoidance:
 - normal operations, fast RTX/recovery
 - divide operating point in 1/2 after loss
 - searches slowly for new bandwidth

Setting TCP's RTX Timers

- Slow-start is invoked as a result of a timer expiring (resetting the world)
- Recall we need some way of setting this timer, but TCP must work both in local as well as very long delay environments
- Need a way to set the timer based on the connection's round-trip time:
 - how to measure the RTT?
 - how to set the RTX timer based on this?

Measuring the RTT

- Should be very simple:
 - -when sending a packet, jot down the time
 - when receive the ACK for it, take the difference and call that the RTT
- Problem:
 - in TCP, no way to tell whether an ACK was for an original or retransmitted packet
 - called "acknowledgement ambiguity"

Karn's Algorithm

- · Really two parts...
- To solve ACK ambiguity:

 do not measure the RTT for segments that have been retransmitted (simple)

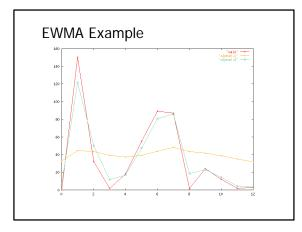
- On a timeout:
 - network is telling you it is having trouble
 - so, double RTX timer (up to 64x) on each subsequent timeout (64s max)

Estimating the RTT

• To estimate the connection's round-trip time, TCP uses an exponentially weighted moving average (like RED):

$$W_t = \alpha m_t + (1 - \alpha) W_{t-1}$$

- · Also called a low-pass filter
- Requires only 1 word of memory



Properties of the EWMA

• Also sometimes expressed as:

$$W_t = \alpha (m_t - W_{t-1}) + W_{t-1}$$

 This form is useful because it involves only one multiply (computationally expensive as compared with add or subtract)

TCP RTT Measurement

- Early TCPs used just the mean RTT estimate and set the timer to be 2x this estimate...the 2 accounting for some amount of variance
- In large-variance networks, though, this might not be enough. How to measure the variability of the RTT as well...?
- Perhaps the standard deviation...

Measuring Variability

• Most common measure of sample variability is sample variance *S*² [square of the standard deviation]:

$$S^{2} = \frac{\prod_{i=1}^{n} (m_{i} - \overline{X})^{2}}{n - 1}$$

• Not very efficient for a protocol implementation due to the square root needed to get the sample std. deviation

Measuring Variability

• Alternative is to use the *mean deviation* (or *mean absolute deviation--MAD*):

$$MD = \frac{\prod_{i=1}^{n} |m_i - \overline{X}|}{n}$$

 No need to square or take square root. Units are same as mean. Not commonly used because of less nice predictive properties than standard deviation.

Setting the TCP RTX Timeout

- TCP uses a combination of the mean and mean deviation estimators:
 - -RTT = (1-g)*RTT + g * [rtt sample]
 - -D = (1-h)*D + h* |sample RTT|
 - $-g = 0.125 (2^{-3}), h = 0.25 (2^{-2})$
 - efficiently implemented using fixed point arithmetic
- So, 95% of the time would expect:
 - (RTT-2D) < (actual RTT) < (RTT+2D) if normal

Setting the TCP RTX Timeout

- But RTTs don't seem to be Gaussian, so additional "fuzz" is used:
 - -RTO = RTT + 4 * D
- In addition, many TCPs use an imprecise clock that only "ticks" every 500ms. All RTT measurements (and timeouts) use this tick rate.
- · Only a single timer maintained usually

Silly Window Syndrome

- Recall TCP is a window-based protocol
- What happens if a receiver with a small buffer advertises it, and sender quickly fills it with a small amount of data?
 - inefficient use of bandwidth by sending highoverhead "tinygrams"
- What to do?
 - want a way to "save up" enough to send, and do so only when "worth it"

Nagle's Algorithm

- Purpose is to avoid inefficient use of bandwidth
- · Sender operation:
 - buffer all user data if any unacknowledged data is outstanding
 - ok to send if all ACKd or have a full packet (MSS) size worth of data to send
- Receiver operation
 - -ok to send if can open recv window enough

Receive Side SWS Avoidance

 Receiver resists advertising a window bigger than it is currently advertising (which might be zero) unless it can be increased by at least

MIN(one MSS, 0.5 * receiver's available buffer)

 Same bit of logic ensures that window shrinkage does not occur

Properties of Nagle Algorithm

- Applies only to small packets. For bulk data transfers, always have a full MSS to send
- Algorithm is self-clocking:
 - basically does Stop&Wait for small packets
 - on LAN, small RTT implies not much wait, but inefficient
 - on WAN, large implies more wait, but more efficient on long links [where it counts most]

Impact of Nagle Algorithm

- When small delay is needed, Nagle algorithm can cause unwanted packet delays
- Applications can disable this algorithm: int one = 1;

setsockopt(sock, IPPROTO_TCP, TCP_NODELAY, &one, sizeof(one))

Where we are so far with TCP

- Important algorithms
 - congestion avoidance
 - slow start
 - round-trip time estimation
 - Karn's timer backoff
 - silly window avoidance/Nagle
- We don't yet know about connection establishment (next time...)